

UTC UNISONIC TECHNOLOGIES CO., LTD

BTA08

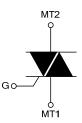
8A TRIACS

DESCRIPTION

The UTC BTA08 is a 8A triacs which can be operated in 4 quadrants, it uses UTC's advanced technology to provide customers with high commutation performances, etc.

The UTC BTA08 is suitable for AC switching application and phase control application such as fan speed and temperature modulation control, lighting control and static switching relay, either in through-hole or surface-mount packages.

SYMBOL



TO-220F TO-220F1

ORDERING INFORMATION

Ordering Number		Dookogo	Pin	Assignr	Deaking		
Lead Free	Halogen Free	Package	1	2	3	Packing	
BTA08L-x-x-TF3-T	BTA08G-x-x-TF3-T	TO-220F	MT1	MT2	G	Tube	
BTA08L-x-x-TF1-T	BTA08G-x-x-TF1-T	TO-220F1	MT1	MT2	G	Tube	

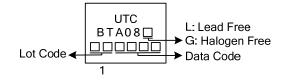
BTA08L-x-x-TF3-T (1)Packing Type (2)Package Type (3)Sensitivity and type (4)Voltage (5)Green Package	 (1) T: Tube (2) TF3: TO-220F, TF1: TO-220F1 (3) refer to SENSITIVITY AND TYPE (4) 6: 600V, 8: 800V (5) L: Lead Free, G: Halogen Free and Lead Free 	
(c) di contra denago	(),,	

SENSITIVITY AND TYPE

	PART NUMBER VOLTAGE		SENSITIVITY	TYPE		
FART NUMBER	600V	800V	SENSITIVIT			
В	\bigcirc	\bigcirc	50mA	STANDARD		
С	\bigcirc	\bigcirc	25mA	STANDARD		

: Available

MARKING -



■ ABSOLUTE MAXIMUM RATINGS

PARAMETER	SYMBOL	RATINGS	UNIT			
RMS On-State Current (Full Sine Wave)	T _C =100°C		I _{T(RMS)}	8	А	
Non Repetitive Surge Peak On-State	F=50Hz	t=20ms	I _{TSM}	80	А	
Current (Full Cycle TJ initial=25°C)	F=60Hz t=16.7ms		100	84	А	
I ² t Value for Fusing	t _P =10ms		l ² t	36	A ² s	
Critical Rate of Rise of On-State Current: I _G =2xI _{GT} , tr≤100ns	F=120Hz	TJ=125°C	dl/dt	50	A/µs	
Peak Gate Current	t _P =20µs	TJ=125°C	I _{GM}	4	А	
Average Gate Power Dissipation		TJ=125°C	P _{G(AV)}	1	W	
Operating Junction Temperature			ΤJ	-40~+125	°C	
Storage Junction Temperature			T _{STG}	-40~+150	°C	

Note: Absolute maximum ratings are those values beyond which the device could be permanently damaged. Absolute maximum ratings are stress ratings only and functional device operation is not implied.

THERMAL RESISTANCES

PARAMETER	SYMBOL	RATINGS	UNIT
Junction to Ambient	θ_{JA}	60	°C/W
Junction to Case (AC)	θ _{JC}	2.5	°C/W

■ ELECTRICAL CHARACTERISTICS (T_J= 25°C, unless otherwise specified)

FOR STANDARD (4 QUADRANTS)

		SYMBOL TEST CONDITIONS		С			В			
PARAMETER	SYMBOL	TEST CONDIT			TYP	MAX	MIN	TYP	MAX	UNIT
Gate Trigger Current (Note 1)	I _{GT}	V_=12V, RL=33Ω I\	- -			25			50	mA
	IGT		IV			50			100	mA
Gate Trigger Voltage	V _{GT}		ALL			1.3			1.3	V
Gate Non-Trigger Voltage	V_{GD}	V _D =V _{DRM} , R _L =3.3kΩ, T _J =125°C	ALL	0.2			0.2			V
Holding Current (Note 2)	I _H	I⊤=500mA				25			50	mA
Latching Current	1.	Ig=1.2Igт	I-III-IV			40			50	mA
	١L	IG-I.ZIGT	II			80			100	mA
Critical Rate of Rise of Off-State Voltage (Note 2)	dV/dt	V _D =67%V _{DRM} , Ga Open, T _J =125°C	te	200			400			V/µs
Critical Rate of Rise of Off-State Voltage at Commutation (Note 2)	(dV/dt)c	(dl/dt)c=5.3A/ms, TJ= 125°C		5			10			V/µs

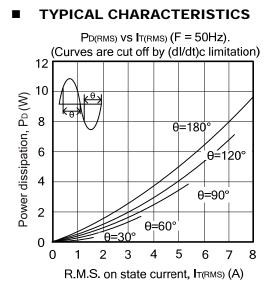
STATIC CHARACTERISTICS

PARAMETER	SYMBOL	TEST CONDITIONS		MIN	TYP	MAX	UNIT
Peak On-State Voltage (Note 1)	V _{TM}	I _{TM} =11A, t _p =380μs	TJ=25°C			1.55	V
Threshold Voltage (Note 2)	V _{TO}		TJ=125°C			0.85	V
Dynamic Resistance (Note 2)	R _D		Т _Ј =125°С			50	mΩ
Ponetitive Deals Off State Current	I _{DRM}		TJ=25°C			5	μA
Repetitive Peak Off-State Current	I _{RRM}	V _{DRM} =V _{RRM}	Т _Ј =125°С			1	mA

Notes: 1. Minimum I_{GT} is guaranteed at 5% of I_{GT} max.

2. For both polarities of MT2 referenced to MT1.





UTC assumes no responsibility for equipment failures that result from using products at values that exceed, even momentarily, rated values (such as maximum ratings, operating condition ranges, or other parameters) listed in products specifications of any and all UTC products described or contained herein. UTC products are not designed for use in life support appliances, devices or systems where malfunction of these products can be reasonably expected to result in personal injury. Reproduction in whole or in part is prohibited without the prior written consent of the copyright owner. The information presented in this document does not form part of any quotation or contract, is believed to be accurate and reliable and may be changed without notice.

