

UNISONIC TECHNOLOGIES CO., LTD

TGBR5U45 Preliminary DIODE

TRENCH MOS SCHOTTKY BARRIER RECTIFIER

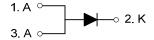
■ DESCRIPTION

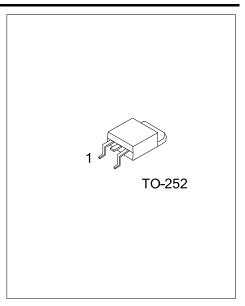
The UTC **TGBR5U45** is a trench mos schottky barrier rectifier, it uses UTC's advanced technology to provide customers with low forward voltage drop and high switching speed, etc.

■ FEATURES

- * Ultra low forward voltage drop
- * High switching speed

■ SYMBOL

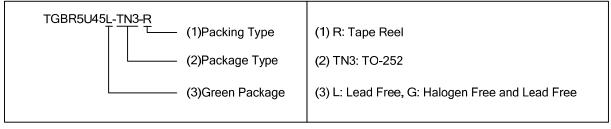




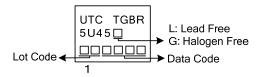
■ ORDERING INFORMATION

Ordering Number		Dookogo	Pin Assignment			Dooking	
Lead Free	Halogen Free	Package	1	2	3	Packing	
TGBR5U45L-TN3-R	TGBR5U45G-TN3-R	TO-252	Α	K	Α	Tape Reel	

Note: Pin Assignment: A: Anode K: Common Cathode



■ MARKING



<u>www.unisonic.com.tw</u> 1 of 3

■ **ABSOLUTE MAXIMUM RATINGS** (T_A=25°C, unless otherwise specified)

Single phase, half wave, 60Hz, resistive or inductive load.

For capacitance load, derate current by 20%.

PARAMETER	SYMBOL	RATINGS	UNIT
DC Blocking Voltage	V_{RM}	45	V
Working Peak Reverse Voltage	V_{RWM}	45	V
Repetitive Peak Reverse Voltage	V_{RRM}	45	>
Average Rectified Output Current	Output Current I _O		Α
Non-Repetitive Peak Forward Surge Current 8.3ms Single Half Sine-Wave Superimposed on Rated Load	I _{FSM}	120	Α
Operating Junction Temperature	T _J	-65 ~ +150	°C
Storage Temperature	T _{STG}	-65 ~ +150	°C

Note: Absolute maximum ratings are those values beyond which the device could be permanently damaged. Absolute maximum ratings are stress ratings only and functional device operation is not implied.

■ THERMAL CHARACTERISTICS (PER LEG)

PARAMETER	SYMBOL	RATINGS	UNIT
Typical Thermal Resistance	θ_{JC}	6	°C/W

■ **ELECTRICAL CHARACTERISTICS (PER LEG)** (T_A =25°C, unless otherwise specified.)

PARAMETER	SYMBOL	TEST CONDITIONS	MIN	TYP	MAX	UNIT
Reverse Breakdown Voltage	$V_{(BR)R}$	I _R =0.5mA	45			V
Forward Voltage Dren	V _{FM}	I _F =5A, T _J =25°C			0.48	V
Forward Voltage Drop		I _F =5A, T _J =125°C			0.43	V
Lookago Current	I _{RM}	V _R =45V, T _J =25°C			500	μA
Leakage Current		V _R =45V, T _J =125°C			30	mA

Note: Pulse Test: Pulse width $\leq 300 \mu s$, Duty cycle $\leq 2\%$.

UTC assumes no responsibility for equipment failures that result from using products at values that exceed, even momentarily, rated values (such as maximum ratings, operating condition ranges, or other parameters) listed in products specifications of any and all UTC products described or contained herein. UTC products are not designed for use in life support appliances, devices or systems where malfunction of these products can be reasonably expected to result in personal injury. Reproduction in whole or in part is prohibited without the prior written consent of the copyright owner. The information presented in this document does not form part of any quotation or contract, is believed to be accurate and reliable and may be changed without notice.

