UNISONIC TECHNOLOGIES CO., LTD

UP1620

Preliminary

PNP EPITAXIAL SILICON TRANSISTOR

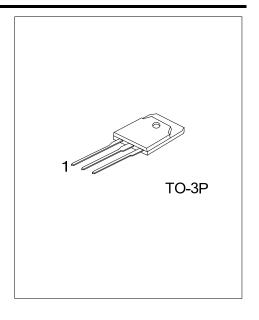
PNP SILICON POWER TRANSISTOR

DESCRIPTION

The UTC UP1620 is a silicon PNP silicon power transistor, it uses UTC's advanced technology to provide the customers with high collector-emitter breakdown voltage and ultra-high DC current

FEATURES

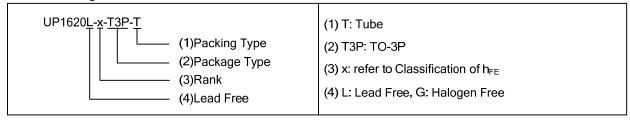
- * High collector-emitter breakdown voltage
- * Ultra-high DC current gain



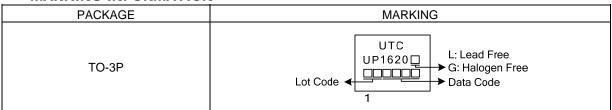
ORDERING INFORMATION

	Ordering Number		Dookogo	Pin Assignment			Dooking
	Lead Free	Halogen Free	Package	1	2	3	Packing
UI	P1620L-x-T3P-T	UP1620G-x-T3P-T	TO-3P	В	С	Е	Tube

Pin Assignment: A: Anode, K: Cathode Note:



MARKING INFORMATION



www.unisonic.com.tw 1 of 3

■ **ABSOLUTE MAXIMUM RATINGS** (T_A=25°C, unless otherwise specified)

PARAMETER	SYMBOL	RATINGS	UNIT
Collector-Base Voltage	V_{CBO}	-160	V
Collector-Emitter Voltage	V_{CEO}	-150	V
Emitter-Base Voltage	V_{EBO}	-5	V
Collector Current	Ic	-10	Α
Base Current	I _B	-1	Α
Collector Power Dissipation (T _C =25°C)	Pc	150	W
Junction Temperature	TJ	150	°C
Storage Temperature	T _{STG}	-55 ~+150	°C

Note: Absolute maximum ratings are those values beyond which the device could be permanently damaged. Absolute maximum ratings are stress ratings only and functional device operation is not implied.

■ **ELECTRICAL CHARACTERISTICS** (T_A =25°C, unless otherwise specified)

PARAMETER	SYMBOL	TEST CONDITIONS	MIN	TYP	MAX	UNIT
Collector Cut-Off Current	I _{CBO}	V _{CB} =-160V, I _E =0A			-100	μΑ
Emitter Cut-Off Current	I _{EBO}	V_{EB} =-5 V , I_{C} =0 A			-100	μΑ
Collector-Emitter Voltage	V_{CEO}	I _C =-30mA	-150			V
DC Current Gain	h _{FE}	V_{CE} =-4V, I_{C} =-7A	5000		30000	
Collector-Emitter Saturation Voltage	V _{CE(sat)}	$I_C=-7A$, $I_B=-7mA$			-2.5	V
Base-Emitter Saturation Voltage	V _{BE(sat)}	$I_C=-7A$, $I_B=-7mA$			-3.0	V
Current Gain Bandwidth Product	f _T	V _{CE} =-12V, I _E =-2A		50		MHz
Output Capacitance	Cob	V _{CB} =-10V, f=1MHz, I _E =0A		230		рF

■ CLASSIFICATION OF h_{FE}

RANK	RANK O		Υ	
RANGE	5000 ~ 12000	6500 ~ 20000	15000 ~ 30000	

UTC assumes no responsibility for equipment failures that result from using products at values that exceed, even momentarily, rated values (such as maximum ratings, operating condition ranges, or other parameters) listed in products specifications of any and all UTC products described or contained herein. UTC products are not designed for use in life support appliances, devices or systems where malfunction of these products can be reasonably expected to result in personal injury. Reproduction in whole or in part is prohibited without the prior written consent of the copyright owner. The information presented in this document does not form part of any quotation or contract, is believed to be accurate and reliable and may be changed without notice.

