UNISONIC TECHNOLOGIES CO., LTD

UC34463

LINEAR INTEGRATED CIRCUIT

200KHZ, 2A PWM BUCK SWITCHING REGULATOR

DESCRIPTION

UTC UC34463 is a PWM control, step down DC to DC power supply, fixed out 5V, with CC/CV mode and output line voltage loss compensation function. External EN port can control shutdown of the IC.

IC internal integration of various protection function, such as SCP, OTP, OCP and so on. The highest working voltage is up to 40V. The built-in compensation simplifies the peripheral applications.


The packages are available in a standard 8-lead SOP8.

FEATURES

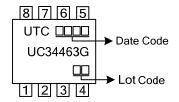
- * Voltage mode non-synchronous PWM control
- * Thermal-shutdown and current-limit protection
- * ON/OFF shutdown control input
- * Input voltage range up to 40V
- * Output load current: 2A
- * 200 kHz fixed frequency internal oscillator
- * Low power standby mode
- * Built-in switching transistor on chip

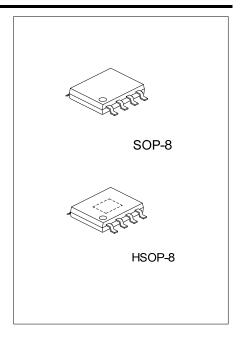
ORDERING INFORMATION

Ordering Number	Package	Packing
UC34463G-S08-R	SOP-8	Tape Reel
UC34463G-SH2-R	HSOP-8	Tape Reel



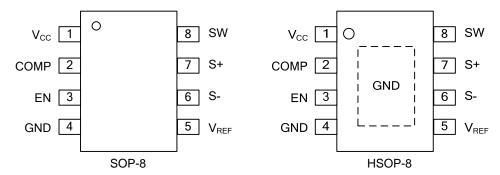
MARKING





www.unisonic.com.tw 1 of 6 QW-R103-055.C

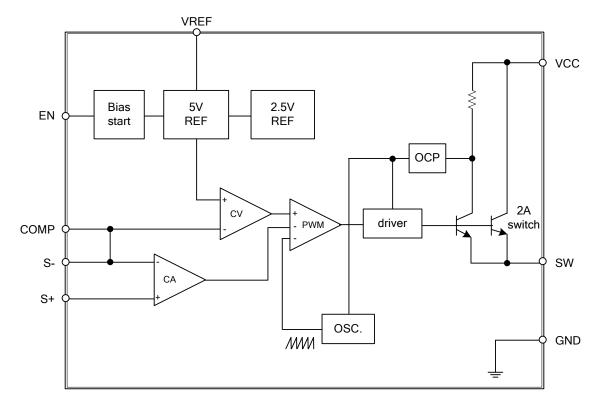
■ PIN CONFIGURATION



■ PIN DESCRIPTION

PIN NO.	PIN NAME	DESCRIPTION
1	V_{CC}	Operating voltage input
2	COMP	Compensation
3	EN	Shutdown pin
4	GND	Ground.
5	V_{REF}	5V reference voltage
6	S-	Negative input
7	S+	Positive input
8	SW	Switching output

■ BLOCK DIAGRAM



■ ABSOLUTE MAXIMUM RATING

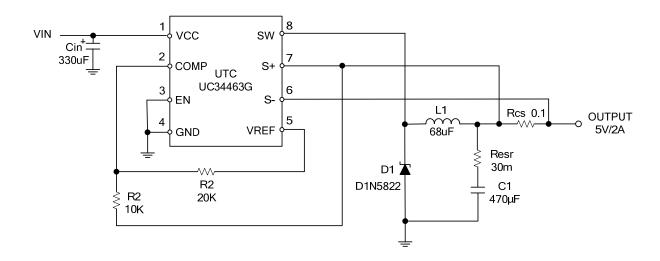
PARAMETER	SYMBOL	RATINGS	UNIT
Supply Voltage	V _{CC}	+45	V
Power Dissipation	P_D	Internally limited	W
Storage Temperature	T _{STG}	-65 ~ +150	°C
Operating Temperature	T _{OPR}	-40 ~ + 125	°C

Note: Absolute maximum ratings are those values beyond which the device could be permanently damaged. Absolute maximum ratings are stress ratings only and functional device operation is not implied.

■ ELECTRICAL CHARACTERISTICS (V_{IN}=12V, I_{LOAD} = 0.2A, unless otherwise specified)

PARAMETER		SYMBOL	TEST CONDITIONS	MIN	TYP	MAX	UNIT
Oscillator Frequency		Fosc		170	200	220	Khz
Oscillator Frequency of Short Circuit Protect		F _{SCP}	When current limit occurred and V _{OUT} low		30		Khz
Saturation Voltage		Vent	I _{OUT} =1.5A no outside circuit		1.25	1.4	V
			V _{OUT} =0V force driver on		1.25	1.5	
Max. Duty Cycle(ON)		DC	V _{OUT} =0V force driver on		100		%
Min. Duty cycle(OFF)			V _{OUT} =12V force driver off		0		70
Current Limit		I _{CL}	peak current no outside circuit	2.4	2.9	3.3	_
			V _{OUT} =0 force driver on	2.4	2.9	3.6	Α
Output Leakage	Output = 0V	lι	no outside circuit V _{OUT} =12 force driver off			-200	uA
Current	Output = -1V		V _{IN} =24V		-5		mA
Quiescent Current		IQ	V _{OUT} =12 force driver off		5	10	mA
Standby Quiescent Current		I _{STBY}	ON/OFF pin=5V, V _{IN} =24V		70	150	uA
					70	200	
ON/OFF Pin Logic Input Threshold		V _{IL}	Low (regulator ON)		1.3	0.6	V
Voltage		V _{IH}	High (regulator OFF)	2.0	1.3		
ON/OFF Pin Logic Input Current		lμ	V _{LOGIC} =2.5V (OFF)			0.01	uA
ON/OFF Pin Input Current		IL	V _{LOGIC} =0.5V (ON)	·	-0.1	-1	
Over Temperature Shutdown Threshold		Ts	T _J increasing	·	175		°C
			T _J decreasing		150		

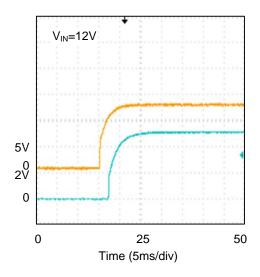
■ TYPICAL APPLICATION CIRCUIT

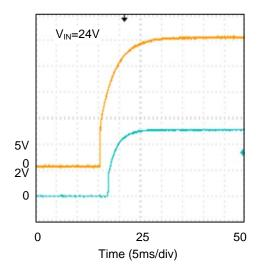


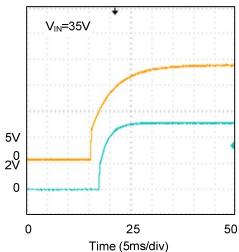
Note: If V_{CC} >24V, COMP pin to GND need to add 0.1uF (option) compensation capacitor.

■ TYPICAL CHARACTERISTICS

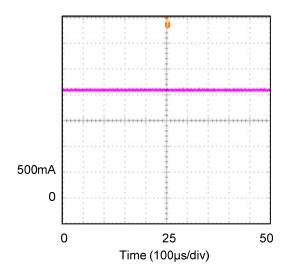
1. Boot Power (CH2: Yellow 5V/div, CH3: Blue 2V/div)







2. CA Mode



UTC assumes no responsibility for equipment failures that result from using products at values that exceed, even momentarily, rated values (such as maximum ratings, operating condition ranges, or other parameters) listed in products specifications of any and all UTC products described or contained herein. UTC products are not designed for use in life support appliances, devices or systems where malfunction of these products can be reasonably expected to result in personal injury. Reproduction in whole or in part is prohibited without the prior written consent of the copyright owner. The information presented in this document does not form part of any quotation or contract, is believed to be accurate and reliable and may be changed without notice.

